


Lifelong Learning for Everyone

Whatever your goals or interests, with experts in everything from ancient Egypt to Spanish and stakeholder management, we have the course for you. Gain new insights, learn new skills or discover your untapped creativity—1,177 short courses and 15 international tours make it all possible at CCE.



Urban Gardening

If you are frustrated by the confines of your city garden, join Judith Sleijpin in a practical workshop on urban gardening, Gardening in Small Spaces. Learn how to make the most of the space available with tips and strategies for designing and cultivating an attractive and productive urban garden. Other courses include Sustainable Gardens, Plant Propagation and Australian Plant Communities. For those who want more, check out our course Introduction to Botany.

Centre for Continuing Education

Lifelong Learning for Everyone

Find out more
Visit www.cce.usyd.edu.au
Call 02 9036 4789



Social Arts Series

Join us in our newest program at CCE launching in August 2009. The Social Arts Series includes a suite of courses covering visual and performing arts and literature. Designed for beginners with maximum engagement in an informal social setting, participants learn new skills in producing or understanding different art forms. The series launches with the courses below but stay tuned for the addition of further courses.

- Diva For those tired of singing in the shower, expand your audience by learning to sing in a choir
- Book light Discover the hidden wonders of literature by joining our book club.
- Bureau Choose a nom de plume and learn the art of creative writing.
- Studio Release your inner artist in this art making workshop where you will develop a greater understanding and appreciation for art.
- Backstage Learn more about theatre with preperformance discussions with playwrights, actors and directors.

Study Tours

Join small groups of likeminded travellers whose quest is exploration rather than a rushed itinerary of names and places. Specially designed and led by enthusiastic experts, you are assured of a travel and learning experience, far beyond the usual tourist trails.

Tuscany & Umbria: Exploring the Renaissance with Axel Kruse & Dr Anne Harvey Desert dreaming: Aboriginal desert art with Dr Garry Darby Walking Tasmania: A photographers dream with Grenville Turner Mungo, Broken Hill & beyond with Chris Carter Iran: the majesty of Persia with Ben Churcher Ancient India: A journey through sacred landscapes with Dr Julian Droogan & Judy Pyne Tenzing Vivre Lire et Ecrire: French literature & creative writing at CCF Sorbonne with Rita Orsini Libva & Tunisia: Hannibal's homeland with Dr Stephen **Bourke** East Africa & Zanzibar: A photographic tour with Robin

For more information on study tours, call 02 9036 4790 or visit www.cce.usyd.edu.au/travel

Southern Italy with Axel

Kruse & Dr Anne Harvey

Nichols

Learn a new language

For complete beginners to advanced, develop your understanding of the structure and usage of over 20 different languages and explore the culture behind it. Use our online assessment tool and read our guide to studying languages at www.cce.usyd.edu.au/languages

Business and Management

Taking control of your career, moving into management, how to win a job interview, mastering the marketing industry or even running your own business? Here you'll find the courses to suit whatever questions you want answered about the big world of business.

IT for novices

Making sense of the maze of applications and gaining maximum value is a challenge for us all. Our courses provide training and development for the novice to advanced users, who would like to develop their skills and master the desktop.



Any time is a good time to visit the Land of Wellness. But there is no time like now.

ONE unforgettable holiday with someone special and a bouquet of never-before benefits

ONE complimentary air-ticket · ONE complimentary sightseeing tour in a city of your choice

ONE day's complimentary stay in your hotel · ONE complimentary Rural-Eco holiday

* CONDITIONS APPLY

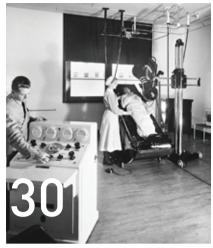
Incredible India

www.incredibleindia.org India Tourism Sydney, Level 5, Glasshouse 135 King Street Sydney NSW 2000. Ph: +612 9221 9555 info@indiatourism.com.au









CONTENTS

RADIUS MAGAZINE VOLUME 23 NUMBER 2 JUNE 2009

radius

The magazine of the University of Sydney Medical Alumni Association and Sydney Medical School

Radius Editor

Beth Quinlivan bquinlivan@med.usyd.edu.au

Radius Office Room 204 Edward Ford Building A27 The University of Sydney NSW 2006 ph 02 9036 6528 fax 02 9351 3299

Editorial Committee Tom Rubin, Dr Paul Lancaster, Clinical Associate Professor Charles George

Alumni News and Enquiries Diana Lovegrove Medical Alumni Association, Medical Foundation Building K25 The University of Sydney NSW 2006 ph 02 9036 3375 email mga@med.usyd.edu.au web www.alumni.med.edu.au

Design 10 group Publisher Paul Becker
Published quarterly by 10 group for University of
Sydney, Sydney Medical School. 10 group Level 1,
30 Wilson Street PO Box 767 Newtown NSW 2042
www.10group.com.au

Advertising Enquiries

radius@10group.com.au ph 02 9550 1021
The support of all advertisers is welcome, however publication of an advertisement does not imply endorsement by University of Sydney, Sydney Medical School or the Medical Alumni Association.
Member of the Circulation Audit Board. Audited Circulation 14.048 copies.

10 group



teatures

- 14 COVER STORY
 THE PEOPLE BUSINESS: WHY STAFF ARE
 OUR MOST VALUABLE ASSETS
 By Beth Quinlivan
- **18** FUTURE PERFECT: WHAT DOES IT TAKE TO GET WORKFORCE TRAINING RIGHT?
- 20 ANATOMY
- 22 TURNING IDEAS INTO SCIENCE
 By Beth Quinlivan

regulars

- MESSAGE FROM THE DEAN STAFF ARE THE CRITICAL FOUNDATIONS Professor Bruce Robinson
- 7 FACULTY NEWS

When doctors get sick / Dr Catherine Hamlin's 50 years in Ethiopia / New Master of Health Policy / Indigenous Graduate milestone / Dubbo getting it right / Faculty Awards / Medicine and Mosquitoes: medical students' adventures all over the world/ Critical Splash / Pollie Pedal donates \$100,000 to Indigenous scholarships

- 25 MEDSOC REPORT By Ineke Weaver
- 26 PHILANTHROPY
 POSTGRADUATE STUDENTS IN 2009
 APPEAL

alumni news

- 29 PRESIDENT'S REPORT Dr Paul Lancaster
- **30** ALUMNI ARCHIVE Medicine's Living Museum By Lise Mellor
- **32** CASE NOTES
- **34** REUNIONS & REPORTS
- 38 RADIUS CROSSWORD



STAFF ARE THE CRITICAL FOUNDATION

Over the past two years, underpinning many of the changes we have made in this Faculty to the medical curriculum, in our research office and elsewhere, has been the redefined goals for our medical, public health and research graduates.

Regardless of their course or research program, our aim is for all those graduating from this Faculty to have a number of attributes: that they be critical thinkers, well-trained in evaluation of evidence, and with the ability to participate in and lead in the acquisition of knowledge that will be used by other practitioners and researchers.

We aim for them to also be able to practice and research in the international arena either as a medico or post-doc. Our doctors, researchers and public health professionals are sought for their quality and we must maintain this reputation by continuing to educate and train professionals of the highest caliber.

In order to do this, we need to have state of the art facilities and we have recently been supported in this regard by the University with substantial contributions to new facilities at Royal North Shore, Westmead, Concord, Nepean and planned new facilities on campus with the large new ARC Building.

Even more important, of course, are the academics and clinicians who teach our medical, research and public health students.

In this issue of Radius, we highlight several recent recruits. This is not to diminish the contributions of those who are already here, but to introduce these people to the wider academic community.

Some have joined us from prestigious posts overseas, bringing with them a range of experiences, perspectives and through their presence among us, a constant recalibration of Sydney with our international competitors and collaborators.

The work of all staff is critical. Not to forget, also, the support we receive from the medical profession. More than 2000 doctors in our clinical schools and close to 1000 general practitioners participate in the education of medical students. Their contribution is one of the Faculty's greatest assets.

Each of these people lead or participate in education and research which forms the foundations of the teaching for which Sydney is known.

Workforce Planning


Securing appropriate clinical training for graduate and postgraduate students is a workforce planning issue which needs to be addressed as a matter of some urgency.

Increased numbers of medical students are putting pressure on the already overstretched public hospitals that have been the traditional home for clinical training. At the same time, health care delivery has and will continue to change, requiring the Faculty, governments and the broader profession to consider ways of extending and improving clinical training.

All clinical interactions represent possible training opportunities for all health professionals. We are working with other medical schools, and with affiliated private hospitals and specialists, to supplement training opportunities in public hospitals and general practice. Facilities need to be provided within these settings to enable education to occur so that our medical workforce can meet the health needs of Australia.

I encourage you to read the articles on workforce planning and training in this issue of Radius, and welcome your input on this important discussion.

Bruce Robinson Dean





DR CATHERINE HAMLIN'S 50 YEARS IN ETHIOPIA

May marked the 50th anniversary of Dr Catherine Hamlin's inspiring work in Ethiopia. Dr Hamlin, having recovered from TB, has recently returned to patient rounds and operating once a week with her medical team at the Addis Ababa Fistula Hospital.

Dr Hamlin has operated on and cured tens of thousands of young girls at the Addis Ababa Fistula Hospital in Ethiopia, which she founded with her late husband, Dr Reg Hamlin, in 1974. Together they pioneered a surgical procedure which cures fistula patients in 93% of cases. Those who cannot be completely cured are cared for on an ongoing basis at a purpose built village called Desta Menda, "Village of Joy", where they are taught literacy and numeracy skills, farming, dairying, craft, cooking and nursing.

Dr Hamlin's dream to have a Fistula Hospital in each corner of the county was realised last May when the fourth mini-fistula hospital opened its doors in Harer, a remote rural community east of Addis Ababa.

When asked how she would like to celebrate her years in Ethiopia, Dr Catherine Hamlin said that she would like the world to join her in "lighting a candle for Africa". The Hamlin Fistula Relief and Aid Fund has been selling candle packs so that people can "light a candle." For information about the Hamlin Fistula Relief and Aid Fund, see www.fistulatrust.org.

WHEN DOCTORS GET SICK

The article in the March 2009 issue of Radius by Dr Ian McPhee, about a life battling depression, prompted a strong response from alumni and professional colleagues. Correspondence supporting his decision to speak publicly included from health professionals who had also experienced mental illness, as well as from those who had lost members of their family as a direct result of depressive illness.

In concluding his article, Dr McPhee suggested that the Faculty could play a greater role by instituting programs of awareness raising and support.

Members of Faculty or alumni who would like to be involved in such an initiative could, in the first instance, contact Dr Narelle Shadbolt on nshadbol@med.usyd.edu.au

Dr Shadbolt, a senior lecturer in the Faculty, has a long standing research and professional interest in understanding and assisting both students and members of the profession who experience health problems.

news

NEW MASTER OF HEALTH POLICY

The only Master of Health Policy program on offer in Australia is being delivered for the first time in 2009, by the School of Public Health and Menzies Centre for Health Policy.

Postgraduate courses in health policy have been offered since 2006, originally as a Graduate Certificate and subsequently Graduate Diploma.

The program offers a critical perspective on the workings of our health care system. It emphasises that good policy is based on sound evidence and evaluation, but also recognises the role of political power, budgetary constraints and value choices.

Lecturers come from backgrounds in medicine, public health, government and public policy. Many have current senior policy positions in government, health organizations and NGOs.

The program has previously attracted people with some experience of policy (not necessarily health-related policy) who want to extend their skills and knowledge of the health sector. The program is also open to recent graduates who want to pursue a career in health policy. It has also attracted clinicians seeking policy skills for current or future work and people working in front-line positions in the health system or private industry who want to improve their ability to interpret and design health policy.



INDIGENOUS GRADUATE MILESTONE

Graduation ceremonies on 1 May 2009 marked a milestone for postgraduate Indigenous health education at the University of Sydney.

Twenty-seven students graduated from the School of Public Health's Indigenous health programs; the largest single group of Aboriginal and Torres Strait Islander students to graduate from postgraduate courses at this University.

The group includes the first graduands of the Graduate Diploma in Indigenous Health (Substance Use), a program which targets prevention and treatment of alcohol, tobacco and other drug problems.

"It has been a delight to teach this group of students. As well as being great people with a sense of humour, they came with a real thirst for education and a wealth of cultural knowledge and experience working with drug and alcohol problems," said course coordinator Associate Professor Kate Conigrave.

It is just over 10 years since the inaugural enrolment of students into the School's first indigenous health course - the Graduate Diploma in Indigenous Health Promotion. Since then, more than 140 students have enrolled making it one of the largest postgraduate programs of its kind in Australia. Graduates are pursuing careers as health professionals in public and private sectors, educators, policy developers and with land councils. Some have gone on to higher degrees including Master of Public Health, Masters of Law and PhDs. Last year a graduate was awarded a prestigious Fulbright Scholarship to study in the US.

Senior Lecturer and one of the initiators of the Indigenous Health Promotion Program,

Mr Shane Hearn, acknowledged that while there was still a lot to be done, there is a strong base for future growth.

"Demand is growing as the health and education sectors recognise the importance of health promotion in Indigenous communities and they've started to invest in developing the necessary workforce," he said.

DUBBO GETTING IT RIGHT

The opening of the new student accommodation at Dubbo's School of Rural Health on March 5, provided an opportunity for reflection on successes over the past decade.

With more than twice the number of medical students applying for rural rotations in Dubbo than places available, plus planned expansion of the training places to include dental students, the new accommodation was much needed. It will house an additional 10 medical and dental students.

Dr Michael Spence, visiting the Dubbo campus for the first time since his appointment as Vice Chancellor, congratulated all involved in the "extraordinary achievements" of the School.

"One thing is clear," he said.
"In Dubbo, you are getting it right – providing a high quality education experience, but also a high quality education experience that is in contrast with the experience students receive in a large city hospital."

He referred to three critical partnerships where the University's Clinical School at Dubbo is at the forefront of health and medical education: in the joint training of health professionals, in working with regional universities, and in working closely with the community.

The opening was followed by a University alumni function, attended by 120 guests, including the Chancellor of the University of Sydney, Professor Marie Bashir.

In other news from Dubbo, in March Associate Professor Anthony Brown stepped into the not-easy-to-fill shoes of Professor Joe Canalese, taking on the position of Associate Dean and Head of School. Joe remains at the School part-time.

Tony Brown is a Public Health physician who has been working for Greater Western Area Health Service (GWAHS) for the last seven years as the Manager of Population Health. He has had an association with the School of Rural Health since its early days, overseeing the Community Doctor Themes.



Above: new accommodation









Above left to right: Michael Spence, Bruce Robinson and Joe Canalese











Left to right: Josh Burns, Gary Walter, Georgia Ritchie, Stuart Lane

AWARDS

Dr Josh Burns, a conjoint senior lecturer at the Children's Hospital at Westmead Clinical School, has been awarded a national Fulbright Fellowship.

Dr Burns has an undergraduate degree in Podiatry, a doctorate in Physiotherapy and currently holds a research fellowship in neurology. He is a leader in evidence-based foot and ankle research and one of only a handful of podiatrists with a PhD in Australia. He was recently awarded an NHMRC Australian Clinical Research Fellowship, which is being used to investigate foot pain and disability in children with neuromuscular disease at the Institute for Neuromuscular Research in the Children's Hospital at Westmead.

Dr Craig Hore, a Visiting Medical Officer working in intensive care at Port Macquarie Base Hospital, is the 2009 Baxter Health Care Scholarship winner.

The Baxter Health Care Scholarship for Excellence is awarded annually to an outstanding student enrolled in the Master of Public Health. The main selection criteria for this award is 'excellence'. For more recent graduates, it is based on academic performance plus some evidence that this excellence has been continued in the workplace or in further study. For those who have been in the workforce for some time, the balance shifts towards practical achievements. Successful candidates in the past have come from a variety

of backgrounds: including clinical, government policy advice and academic public health research.

Professor John Prineas, Honorary Professor in Neurology, has been awarded the MSIF Charcot Award for 2009 from the MS International Federation, for his lifelong contribution to research in MS.

Multiple sclerosis is one of the most prevalent diseases of the central nervous system and directly affects an estimated 2 million people around the world. The cause of MS is not known. In announcing the award, MSIF said Professor Prineas was selected from an outstanding field of candidates by an international panel of experts.

Professor Gary Walter has been awarded a 2009 College Citation from the Royal Australian and New Zealand College of Psychiatrists. The Citation was established in 1986 to honour special service to RANZCP or psychiatry. The committee noted that they wished to recognise Professor Walter's exceptional contributions to clinical work, research, scholarship and education activities, particularly editing Australasian Psychiatry.

Under his tenure, the Committee noted that AP developed into a worldclass publication, of which the College and the wider professional community should be very proud.

MEDICINE AND MOSQUITOES: MEDICAL STUDENTS' ADVENTURES ALL OVER THE WORLD

Postcards is an educational event that is becoming renowned in the Faculty of Medicine's calendar. The 150 students who attended this year left the evening feeling inspired and enthusiastic about the adventures ahead of them and the possibility of making a difference in our world.

One of these students, Nilru Vitharana, a second year medical student, spent her summer holidays at an orphanage and medical clinic in rural Cambodia, Cambodia has one of the highest infant mortality statistics in the region – 1 in 7 children will die before the age of 5. Some of the children in the orphanage had been sold into child prostitution and child labour, others were AIDS orphans, and some were mentally and physically handicapped and thus abandoned by their parents. The medical clinic provides a vital service for the rural poor, for whom public healthcare is unaffordable. Every day she saw up to 70 patients over the course of 4-5 hours, many of them queuing at 5.30am in the morning, having come from all over the province on bumpy roads to get medical care they could afford. The most common complaints were respiratory infections, gastrointestinal infections, and road traffic injuries. All the children were malnourished and underweight. Living with a local family, who

spoke no English, was a great

chance for Nilru to immerse herself in the culture, language and lifestyle of the people.

Two other students, Georgia Ritchie and Gareth Andrews, from third year, were provided a scholarship from Royal North Shore Hospital to travel to Papua New Guinea. They saw the extremely poor health status of the people in PNG, who have the lowest health status in the Pacific region. Infant mortality rates are 74 per 1000 live births, which is twice that of the overall East Asia and Pacific countries. PNG also has the highest rate of HIV infection in the Pacific region, at around 2% of the adult population, expected to increase to 37% by 2020 if there is no immediate and effective response.

Gareth and Georgia were welcomed with huge smiles and kindness with all the locals that they met and they were often invited back to people's homes for village tours and dinner. They had a huge exposure medically to many diseases that would not be seen very often at Royal North Shore Hospital. The **Emergency Department was** quite a shock with too many patients for the number of doctors available and extremely limited supplies. In fifty degree heat, doctors worked trying to attend to patients who were lving all over the floor with serious diseases such as end stage tuberculosis HIV AIDs and pneumonia. Children were brought in with serious malnutrition and dehydration as well as severe gastroenteritis.

By Georgia Ritchie and Nilru Vitharana.


CRITICAL SPLASH

Dr Stuart Lane, Senior Lecturer in Critical Care with Nepean Clinical School is taking on "the Everest of open water swims" – the English Channel - in August 2009 to raise funds for the Intensive Care Foundation.

Stuart was inspired to swim the channel for two reasons: his wife Kathleen urged him to fulfill a long-held dream, plus one of Stuart's friends brothers spent his last hours in Intensive Care, after being the victim of an unprovoked attack and sadly died 9 days later.

His training program started last August and [he says] he is now enjoying it. You can follow Stuart's training progress at criticalsplash@intensivecareappeal.com.

The swim is supported by the Intensive Care Foundation with funds being raised going to the Foundation. For further information email Hayley@ intensivecareappeal.com. Words of support can be sent to Stuart via criticalsplash@ intensivecareappeal.com.



well-paced itineraries with cultural themes and carefully characterise an ACADEMY TRAVEL experience.

Offering 15-20 tours each year Asia and the Americas, we enjoyment of a small group.

For detailed itineraries and booking information for all tours contact our office or visit our website at academytravel.com.au



OCTOBER 2009 * FROM \$7,300 INCLUDING AIR TRAVEL* In a comprehensive survey of the Ancient Greek world this tour explores the rich archaeological heritage

CLASSICAL AND BRONZE AGE GREECE

of Crete and the Peloponnese. Beginning with Minoan sites on Crete, including Phaistos and Knossos, we continue on to mainland Greece where we visit Mycenaean and Classical sites, including Sparta, Olympia, Delphi and Athens.



ISTANBUL AND VENICE

OCTOBER 2009 * FROM \$8,500 INCLUDING AIR TRAVEL*

This tour explores the shared history and outstanding physical beauty of these two great medieval cities. Spending a week in each we enjoy the history, art and culture that blended influences from East and West, creating unique and unforgettable destinations that captured the imagination of early travellers and still dazzle visitors today.



THANKSGIVING IN NEW YORK

NOVEMBER 2009 ♦ FROM \$8,970 INCLUDING AIR TRAVEL*

Discover the best the dynamic, modern city of New York has to offer. From our base in midtown Manhattan we explore New York's exceptional museums and galleries, enjoy walking tours and excursions in the company of local art and architecture experts and join in the festivities as the Big Apple celebrates Thanksgiving Day.



ROMAN NORTH AFRICA

IANUARY 2010 * FROM \$7,700 INCLUDING AIR TRAVEL*

Visiting some of the least visited but most exciting archaeological sites in the Mediterranean this tour takes us to Tunisia and Libya on the northern shores of Africa. We explore sites including Carthage, Sabratha, Leptis Magna and Apollonia, bringing the ancient Roman province of Africa to life.

* Does not include taxes and fuel surcharges.

ALSO COMING UP IN 2009-10 & SICILY AND THE AEOLIAN ISLANDS & GRAND TOUR ITALY * FABULOUS BAY OF NAPLES * EGYPT * VENICE * IRAN * ISTANBUL TO MOSCOW *



TAILORED Small group Journeys

Level 1, 341 George St Sydney NSW 2000

+ 61 2 9235 0023 or Ph:

1800 639 699 (outside Sydney)

+ 61 2 9235 0123

Fax: info@academytravel.com.au Email: Web: www.academytravel.com.au





st. george Kaleidoscope

Dianne Reeves and the Sydney Symphony

FRI 18 | SAT 19 SEP AT 8PM

Sydney Opera House Concert Hall.

Featuring songs from her latest album, When You Know.

Guy Noble conductor

Dianne Reeves and her quartet

When you know that Dianne Reeves and the Sydney Symphony sold out the Sydney Opera House Concert in 2006, it's smart to get in early for this new concert, built around her latest album.

8 or more of your friends or family can enjoy priority seating and a 20% saving.

BOOKINGS Sydney Symphony **8215 4600** Mon-Fri 9am-5pm sydneysymphony.com/groups

*Booking fee may apply.

FREE programs at all concerts. Pre-concert talk 45 mins prior.
Listen to audio clips & read programs at sydneysymphony.com
Sydney Symphony concerts On Demand at sydneysymphony.bigpondmusic.com



REX IRWIN Art Dealer

Tablewares: An International Collection July 14 - August 8, 2009



 ${\it Gwyn\ HANSSEN\ PIGOTT\ \it Yellow\ parade\ with\ grey\ bowl\ 2008\ Translucent\ porcelain\ W:\ 87cm\ H:\ 15cm}$

Australia: Kirsten COELHO, Neville FRENCH, Gwyn HANSSEN PIGOTT, Patsy HELY, Ian JONES, Jane SAWYER, Sandy LOCKWOOD, Prue VENABLES, Roswitha WULFF. New Zealand: Ross MITCHELL-ANYON, Chris WEAVER. UK: Richard BATTERHAM, Clive BOWEN, Natasha DAINTRY, Walter KEELER, Takeshi YASUDA. USA: Linda CHRISTIANSON, Jeff OESTREICH, Andy SHAW.

Sweden: Kennet WILLIAMSSON. Taiwan: Po-Ching FANG. Japan: Masanobu ANDO

POLLIE PEDAL 2009 DONATES \$100,000 FOR POCHE SCHOLARSHIPS INDIGENOUS HEALTH

This year's Pollie Pedal has donated \$100,000 for Indigenous health scholarships within the Faculty's Poche Centre. The new scholarships will be offered to students enrolled in the University of Sydney Medical Program or Public Health courses and will assist with study and living expenses.

The ride, starting in Brisbane at the Inala Community Health Centre on April 27, was the toughest in years. Cyclists wound their way south, taking a picturesque but hilly route inland – via Lismore, down through the Barrington Tops, Gloucester, Cessnock and eventually finishing at the University of Sydney on May 5.

The Minister for Families, Housing, Community Services and Indigenous Affairs, Ms Jenny Macklin, welcomed the riders home, taking the opportunity to announce a new \$3.8 million contribution to Indigenous diabetes programs.

Since it was started 12 years ago by Tony Abbott, Pollie Pedallers have ridden 11,000km to raise more than one million dollars for charities and medical organisations.

Led from the front by Tony Abbott, other "pollies" this year, included Federal member for Macarthur and ultramarathon runner Pat Farmer, and Tasmanian Senator Guy Barnett. They were joined by a team from key sponsor AMGEN with their MD Ian Thompson, plus assorted other (mad) keen cyclists including a former Tour de France racer! On one day, they cycled 186 kilometres. At the end of each day's ride, there was no five star accommodation but swags in local camp grounds - at least for survivors of the evening karioke.

On the final day, the Dean, Bruce Robinson, Faculty Executive Officer Tom Rubin, Finance Director Dominic Curtin and Radius editor Beth Quinlivan joined the group to cycle from Brooklyn to the University. The Vice Chancellor, Dr Michael Spence, also completed the last leg from Hornsby to the University.



Jenny Macklin with Poche Director Ngiare Brown and staff and students of the School of Public Health



Jenny Macklin with riders from principal sponsor AMGEN



Pollie Pedal volunteers




Guy Barnett, Bruce Robinson, Micheal Spence, Tony Abbott and Pat Farmer



Bipartisan Support - Tony Abbott and Jenny Macklin



Kay and Greg Poche watch Ngiare Brown receive a bike and a hug from Tony Abbott





THE PEOPLE BUSINESS Why staff are our most valuable asset

By Beth Quinlivan

WHEN PROFESSOR GEORGES GRAU, just off the plane from France, walked into his brand new laboratory in the Medical Foundation Building in February 2006, it was a modest start to what has been a highly productive few years. His just established Vascular Immunology Unit had one staff member. He filed his first grant application five days after arriving, which secured ARC funding (the process serving the bonus role of curing his jetlag). The ARC funds were shortly followed by NHMRC grants, major equipment grants and others.

Three years later, the Vascular Immunology Unit in the Department of Pathology, is one the Faculty's research success stories.

Its focus is inflammation in the micro-vessels of the brain and lung, particularly in relation to infectious and auto-immune diseases, specifically cerebral malaria, septic shock and multiple sclerosis. Their increasing understanding of the cellular and molecular mechanisms of inflammation and infectious pathology is opening the door on a new approach to treating those and other diseases, including tuberculosis, asthma and cancer, where the cerebral and pulmonary complications are deadly.

The lab now has nine people, an enthusiastic group that includes a number of highly recognised international scientists. Connections Professor Grau developed during his earlier appointments in Switzerland and France, are reflected in the people now spending time in his Sydney lab, and in their local and international collaborations. The Pasteur Institute, for example, is covering the cost of one of the Unit's senior scientists.

Either directly or through collaborations, Professor Grau has secured \$7.1 million in grants since 2006 with a further \$912,000 in pending applications.

He and his team have continued to publish widely, and he has 183 peer-reviewed articles in international journals, 41 review or invited articles and 29 book chapters. As of January this year, cumulative citations were above 13,500 and – for those in the research business – his h-index is an impressive 56. They also have a number of commercialisation possibilities flowing from their research.

"Each time I lecture in France or UK or Switzerland,

I say how wonderful the welcome was here and also how high the quality of the science is. The best way I can thank those who have given me the opportunity is to produce good science. We have exciting new results, and our discoveries should be applicable to a wide array of diseases and infections that affect the brain and the lung," he said.

PEOPLE REALLY MATTER

The most fundamental management truism in any knowledge-intensive industry or organisation, is that by far your biggest asset is your staff.

Georges Grau is a great example of how talented individuals can, within a short space of time, make a difference. He has not only established a top quality research unit which attracts competitive funds locally and from overseas, but his teaching and enthusiasm for research provide a wonderful role model for students and younger researchers. And no mean achievement, his lab makes about the best coffee on campus.

But around the Faculty – and University - there are many examples.

Colombian-born specialist geriatrician Associate
Professor Gustavo Duque has been in Australia for less than
two years. He has in that short time, as part of the Nepean
Clinical School, implemented a productive Ageing Bone
Research Program, plus established a Falls and Fractures
Clinic looking after people in an area of Sydney which has
not necessarily been well served in health care.

John Mitrofanis returned to Sydney University in 2008 after three years as Professor of Anatomy at ANU Medical School. Appointed on his return as Professor of Anatomy in Medical Education and Associate Dean (Curriculum), he has been responsible for re-invigorating anatomy teaching within the medical program. The revival in interest in anatomy among medical and science students, and greater involvement by surgeons and registrars in teaching, reflects his own passion for the subject.

The Faculty of Medicine has close to 450 universityemployed academic staff.

On top of that, its teaching programs receive enormous support from the profession. Including its conjoint, adjunct

and clinical title holders, plus all those hospital staff who teach in the clinical schools and the general practitioners who play a significant role in teaching of students, the number of doctors contributing runs to more than 3000.

"It has been a while since Universities could afford to rest on reputation," said Dean Bruce Robinson. "Our future so clearly depends on us employing high quality researchers, clinicians, teachers, managers and administrative staff, then providing an environment where they can develop their capabilities and careers."

"Each year, we compete for research grants. With a number of new medical schools, we increasingly compete for the brightest students. If we are asking alumni and others to support us with philanthropic donations, we need to be very conscious that there are many other worthy charities and causes also seeking funds."

"If we don't ensure that we have talented, committed staff at all levels, from top level academics to the front line people who are our public face, and provide an environment in which they want to work, then we are not going to be able to attract the research funds, students and level of professional and public support that we need."

Greater recognition is also due for the unsung, mostly unpaid but immensely important contribution made by clinicians in hospitals and general practices to the teaching of students, he said.

"Without the support of the profession, we simply couldn't operate. That so many clinicians contribute to our teaching programs because of their commitment to medical education, is one of the most under-recognised assets of this and other medical schools."

A PASSION FOR BASIC SCIENCE AND ANATOMY

"When this job at Sydney came up, one of the great attractions was the contact with the students. I wouldn't have taken it if it wasn't student-based," John Mitrofanis said.

Returning to Sydney from Canberra early last year, his primary task was to develop and implement the new medical program.

The attraction has been being able to instil my own passions in the course, he said.

"My real passions are anatomy and basic sciences," he said. "So having a chance to develop a program with a greater component of both felt like a real calling."

Professor Mitrofanis did his PhD at Sydney University in 1990, and won a Fellowship from the Royal Society (UK) to work at Oxford. He returned three years later - "as a free man" he assures — and worked in various education and research positions including Postgraduate and Honours Coordinator for the Anatomy Department for both Science and Medicine, and Chair of Teaching Committee.

"ANU was interesting because starting something new was a challenge. But the opportunity to reinvigorate anatomy and basic sciences in the medical program was such an attraction that it was impossible not to be involved."

It helped that his beloved South Sydney Rabbitohs were winning occasional games again, ending an extraordinarily painful period for devoted fans.

"Two years in, I'm pretty happy with what has been achieved. Its been great going back to first principles: the original idea with PBLs was for students to work their way through the cases using their science.



Georges Grau



"The re-introduction of dissection into the medical program, and the excitement and enthusiasm that has generated among students, has been one of the most thrilling aspects of my career. We're now running two dissection courses - George Ramsey Stewart's whole body dissection elective in January and February, then my course which is more general and aimed at any students with an interest."

LIMITLESS POSSIBILITIES IN AGEING RESEARCH

Within a year of his appointment as Associate Professor in Geriatric Medicine and Head of Discipline, based at Nepean Clinical School, Gustavo Duque had implemented his Ageing Bone Research Program plus established the Falls and Fractures Clinic. He is Director of the Clinic, which assess patients for falls and fractures risks.

He has built a team of 5 people including a new associate lecturer, Ms. Wei Li, who he has recruited from McGill University where she ws the research coordinator at the McGill Bone Research Centre and Ms. Emma Thembani, a new research officer recruited from Johns Hopkins University where she was in charge of research coordination for the Baltimore Cardiovascular Study.

"We have been lucky, we've had very good support. Recognition from colleagues has been growing, and the lab is building up nicely," he said.

Between October and May, the group had 10 publications in peer reviewed journals, with a number of others in preparation. They now have 18 international collaborations.

He has obtained funding of almost \$400,000 for his research programs, and has applications pending of \$1 million.

His path to Australia from his native Colombia was via McGill University in Montreal in Canada, where he completed his PhD in 2003 before accepting an appointment as Assistant Professor in Geriatric Medicine.

"I had been planning to move to the US, but when this position came up it was an opportunity. It has been the right decision, it is very exciting here, the possibilities are unlimited. I envisage that we can be a centre of reference on ageing bone research and clinical care for osteoporosis."

His main research is the mechanisms of age-related bone loss, also the effect of effect of vitamin D on bone and muscle mass. His work on mesenchymal (or multipotent) stem cell differentiation has increased understanding of senile osteoporosis, including the toxic role of bone marrow fat and potential differentiation between bone and fat cells. His experiments on vitamin D in bone cells have demonstrated a new anabolic effect of vitamin D on osteoblasts and differentiating mesenchymal stem cells.

Evidence both of the group's growing recognition and their quality science was a paper he presented at the recent American Geriatrics Society meeting – it was awarded best paper, an impressive result considering more than 900 abstracts filed at the conference.

The paper reported on research conducted by his Ageing Bone Research Program and Victor Chang Cardiac Research Institute, on the role of a protein, lamin A/C, in the beneficial effect of exercise on bone quality. Exercise is effective in preventing fractures in older people, but exactly why is not clear. In this project they concluded that the lamin A/C protein is required if exercise is to have a beneficial effect on bone quality. *radius*

Gustavo Duque

FUTURE PERFECT What does it take to get workforce training right?

MEDICAL STUDENTS AND clinical educators all know that the increasing number of graduates looking for supervised clinical training is placing great pressure on stretched public hospitals.

Assuming that all medical students now in the system complete their studies, nearly 2,950 will graduate in 2012, more than double the 1,265 graduates in 2002.

For the medical schools and the public hospitals which have traditionally provided clinical training of young graduates, providing safe hands-on experience for an additional 1,600 each year presents considerable challenges.

Already in NSW, international students are facing the prospect of not being able to secure internships in public hospitals because of a lack of supervised training positions.

But problems with internships for international students are only the tip of the clinical training iceberg.

"Responsibility for funding of clinical training has become an increasingly difficult issue with pressure on universities - in NSW at least - from state health services to contribute financially to the education that students and young graduates receive in public hospitals," said Dean Bruce Robinson.

"In recent years, clinical education has also trailed behind the changes in health service delivery," he said

Changes in Australian patient populations, in population disease profile, and in patient management strategies - which are now likely to involve other health professionals such as nurses and physiotherapists – are not well reflected in current clinical education, he said. On recent figures, 11 million Australians are also covered by private health insurance.

"Public hospitals have traditionally been the main location for training of medical students, but students whose clinical exposure only occurs in hospital settings are at risk of not developing the range of skills necessary for good practice of medicine," he said.

Patients are increasingly diagnosed and treated outside hospitals by general practitioners and specialists, with shorter periods of time spent in hospitals. Accompanying that change has been a reduction in outpatient clinics.

"When students see patients in hospitals for short periods of time but are not involved in continuity of care, they are missing a fundamental part of good medical practice. Without spending some of their training in community settings, both in general practice and with specialists, students risk not experiencing the full range of health delivery. In my own area of endocrinology, for example, students gain very little exposure to many conditions in hospital settings because most endocrinology practice occurs in clinics or private consulting rooms."

The Practice Incentives Program (PIP) initiatives, which pay a small Medicare fee to GPs if they accept undergraduate student placements, were introduced in recognition of service delivery changes. The Medical Deans would like to see a similar program established which would encourage specialists to participate in education of students, and which would mean students have a broader exposure to health care.

"Although last year's decision to fund more postgraduate training was welcome, that alone will not ensure that young trainees gain sufficient clinical experience in all disciplines," Professor Robinson said.

One option he supports is to expand the small number of overseas-based clinical training programs such as the accredited



Pressure on clinical education again highlights the need for a co-ordinated comprehensive approach in health workforce planning. Edited versions of two recently published articles dealing with different aspects of the issue are included on this page. Input from members of Faculty on workforce planning issues is welcome, email Tom Rubin on t.rubin@usyd.edu.au

FAIR GO FOR OUR FOREIGN STUDENTS

By Bruce Robinson

The recent study by Access Economics detailing the vital importance of international students to the viability of tertiary institutions and the broader economy, confirms what anyone working in this country's education institutions knows well: international students make an enormous contribution.

Their fees are an essential source of revenue, without which we could not provide the quality and range of courses and programs we now offer. This is particularly so this year, as we strive to maintain programs when other sources of revenue have contracted.

International students add a welcome diversity to our education institutions, and enrich the learning experience of Australian students. The relationships forged between local and international students also form the basis of international connections that are likely to serve this country's interests well in the future.

The problem we face, though, is that as a direct result of conditions imposed on us by both Federal and State Governments, we are not able to provide our international students with the same education and training opportunities as we offer to our local students.

International medical students in NSW currently face the prospect of completing their medical studies but then being unable to secure supervised internships in NSW public hospitals.

The recent increase in medical student numbers has increased the demand for supervised hospital internships. The NSW Government has responded by guaranteeing that all local students will be able to secure an intern placement in NSW public hospitals. It will not extend such a guarantee, however, to our international students.

They rank not just below local medical students who have completed their medical studies in NSW universities, but behind Australian medical students who have completed their training outside NSW, and behind doctors who have done their training internationally and are seeking registration to practice in Australia.

This places an extraordinary additional stress on them. Despite approaches from all NSW Medical School Deans, the NSW Government has refused to budge on this issue.

Although securing an internship is the most pressing issue for our international students, it is not the only area of discrimination. We are prevented from allowing them equal access to training in our rural clinical schools where the education experience is very valuable.

Such restrictions fly in the face of recent statements by the Deputy Prime Minister, the Hon. Julia Gillard, which welcome and recognise the importance of international education.

In a competitive international education market, this will almost certainly impact on our – and other Medical Schools – ability to attract international students. Our own finances, and eventually the education provided for our local students, stand to be affected.

The solution, though, is quite simple and fortunately does not require any great change. We would like to be able to offer our international students the same education and training opportunities as we provide for our local students.

Fair Go for Foreign Students, published in The Australian, April 8 2009.

WHAT MAKES WORKFORCE PLANNING SO HARD IN MEDICINE?

By Stephen Leeder

First, there is the problem of the 10 years that separate turning the tap on or off and the supply of practising doctors, which is a long time in politics and even longer in terms of technological change. We are now on the verge of the nanotechnological and genetic revolutions, which will radically alter medicine. Not only will our diagnostic labels change to reflect new genetic insights, but so too will our treatment alter in an age of tailored, personalised medicine. How many doctors, equipped with what skills, will we need for this new age?

Second, we have a declining and ageing community of general practitioners. Their numbers were 104 per 100,000 population in 2001, decreasing to 98 full-time practitioners per 100,000 in 2005. This means fewer than ten doctors for every 10,000 people. Put seven of those ten in inner urban areas, two in inner regional areas, and share the last one between outer regional and all remote Australia and you see the problem.

Third, workforce development is not simply a question of numbers of doctors. The rise and rise of the allied health professions and their growing interest in territory once considered to be exclusive medical turf means that assumptions about the future roles and responsibilities of medical practitioners and health teams must change. For example, we have an increasing number of older people in whom once-fatal conditions, such as coronary artery disease, have become chronic disease. To respond to these changes appropriately, doctors must work with the other health professionals to determine who is best at doing what. There are now opportunities for nurses, physiotherapists and others to help achieve continuity of care which once might have fallen almost entirely upon the general practitioner. How many GPs will we need? Hard to tell.


Even harder when you think that generational changes in our society are altering the idea of what it means to be a doctor. Graduate entry to medical school brings with it new types of students whose experience of life and education is broader than previously. Many have partners and children, and most have to work while studying. They (you!) will graduate with debt.

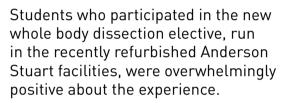
Female students now represent close to 50% of all medical students in Australia. Research shows that approximately 80% of female doctors will take time out of the workforce, and more than 30% plan to work part time. Similarly, 20% of male doctors now intend to take time out. Perceptions are also changing. Many students say quite frankly that they are unimpressed with old notions of a familyless and selfless dedication to medicine. They are looking to build lives in which their profession is not their sole, exclusive, dominating, exhausting definition of identity. We may need to train more medical students simply because the doctor of the future will work fewer hours per week.

This is an edited version of the inaugural lecture in the new medical school at Deakin University in Geelong by former Dean, Stephen Leeder, now Professor of Public Health and Community Medicine. The full speech was published in Curriculum Matters, December 08, Issue 5, available at www.ome.usyd.edu.au/news/newsletter/php

radius

Anatomy







Left to right: Anatomy room with students, past and present. Opposite: Refurbished facilities

IN JANUARY THIS year, while the rest of the University's Camperdown campus was noticeably still in holiday mode, 32 medical students started in a new anatomy course in the recently renovated and vastly upgraded anatomy room in the Anderson Stuart building.

Over the next two months, while their fellow Stage Three medical students enjoyed the usual array of local and international elective term experiences, the students worked through a whole body dissection. In groups of four, and led by Professor of Surgical Anatomy, George Ramsey-Stewart, they were given the chance to improve their knowledge of anatomy and dissecting skills in a fully hands on course.

If the feedback from these original participants is any guide, the course will be a much sought after future elective option. The response from students – and from Faculty staff, supervisors, demonstrators and others in the wider profession - has been overwhelmingly positive.

"We were very pleased with the outcome," said Professor Heather Jeffery, Head of Evaluation in the Office of Medical Education. "Almost all the evaluations have been very positive. Students appreciated the planning and organisation that went into the course, and they greatly appreciated the wonderful teaching from surgeons and tutors. Almost every student said that the experience was invaluable in their learning of anatomy, enabled them to consolidate their knowledge and improve their skills."

The course is one of a number of Faculty initiatives in response to the 2007 Curriculum Review, which recommended increased anatomy teaching in the graduate medical program. Anatomy teaching hours had fallen sharply in the preceding decade, and graduates, surgeons,

clinical tutors and students had all made submissions to the Review requesting than be redressed.

Anatomy teaching has been increased across all stages of the medical program. But the new course - "Anatomy by Whole Body Dissection" - has been specifically established as a Stage Three elective term option, open to students in the summer between their third and fourth year in the medical program, who have a particular interest in anatomy.

More than half those who enrolled in the elective did so because of an interest in surgery, but others signed up because they believed it would be useful for many aspects of medicine

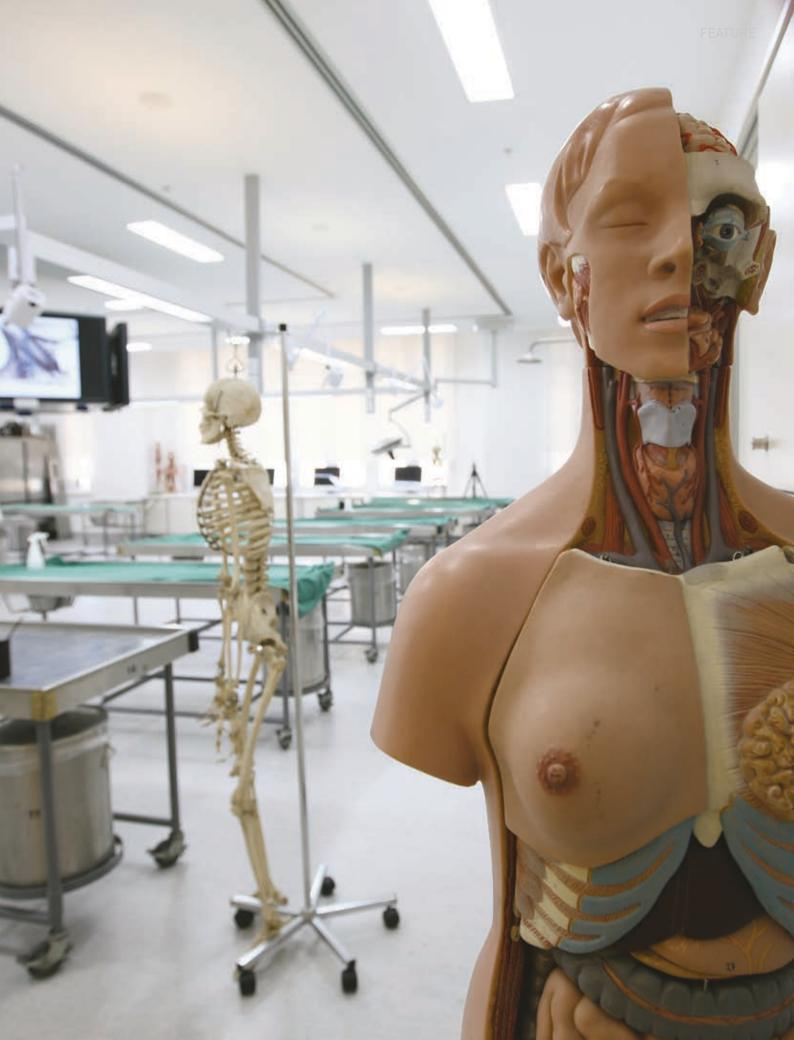
In evaluations undertaken by the Office of Medical Education at the end of the seven weeks, students were uniformly happy with the course. Among the 32 students, 94% rated the learning experience as very good.

Students who had participated in the course also performed significantly better in their anatomy exams than students who had not done the dissection elective, and a clear majority of students recommended that whole body dissection should be compulsory for all students.

Students were divided into eight groups of four people, each group assigned a cadaver, dissection table and instruments. Dissection schedules were drawn up with programs for each day, with students required to complete specific pre-readings before the day began.

Diagrams and figures from Cunningham's Manuals were projected onto large central screens so students could match their dissection with images. Demonstrators and supervisors circulated continuously, advising and explaining, answering queries and giving mini-tutorials. radius





Turning Ideas Into Science

The Bone Biology group at the ANZAC Research Institute is still new but is changing understanding of complex bone diseases.

By Beth Quinlivan

AMONG THE WORST news for men with prostate cancer and women with breast cancer, is that the disease has metastasised to bone. In the case of both cancers, secondary tumours in the bone are common – 70% of the women who develop advanced breast cancer have bone metastases — with serious consequences. Not only does the spread of cancer reduce the prognosis, the tumours are likely to cause further pain and lead to fractures and immobility.

But if the consequences of cancer metastases are severe, the extraordinary complexity of bone biology and metabolism means that researchers looking to understand, and to limit or prevent their spread, face a difficult path.

In both prostate and breast cancer, as the tumour cells grow in the bone, they induce the normal bone-resorbing cells to destroy the surrounding bone. It is likely that destruction of bone releases factors that help the cancer cells grow faster, creating a vicious cycle that increases the dire consequences of bone metastases.

In looking at what it is about the bone environment that makes it a receptive site for secondary tumours, the Bone Biology group at the Faculty of Medicine's ANZAC Research Institute has recently made two discoveries with the potential to improve the outlook for women with breast cancer.

In the first of these – reported in the journal Cancer Research in late 2007 - they found that in mice, breast cancer bone growth was strongly promoted by low serum calcium levels, and hence increased bone turnover. More recently, and again in mice, they found that vitamin D deficiency stimulated breast cancer growth in bone.

"Obviously, we would need to run clinical studies providing calcium and vitamin D supplements to determine conclusively whether these findings are clinically significant," said Professor Markus Seibel, Director of the Bone Research Program at ANZAC.

"But given that older people in general are deficient in calcium, and that serum calcium levels are regulated by vitamin D, there is a sound argument for those with cancer to make sure that their calcium and vitamin D levels are not deficient."

ORIGINAL RESEARCH

The Bone Biology group at the ANZAC Research Institute is still relatively new but increasingly making waves both for its original basic research and its clinical science.

Over the past couple of years, the research of Dr Hong Zhou on the actions of glucocorticoids in and on bone cells, is changing our understanding of steroid-induced osteoporosis. Glucocorticoids (often called 'cortisone') are widely used to treat cancer, inflammatory and auto-immune diseases but more than 50 per cent of people who are chronically treated with these agents later experience bone loss and fractures. Dr Zhou's findings in the past 18 months have been published in a number of leading journals, including the 'Journal of Biological Chemistry' and 'Development'.

Dr Colin Dunstan and Dr Yu Zheng have led the research on the potential preventative role of calcium and vitamin D in limiting the spread of cancer to bone.

Under the leadership Dr Anna Lih, the group has also established a clinical research program at Concord Hospital,

with the purpose of improving diagnosis and treatment of osteoporotic fractures. In general, patients with osteoporotic fractures are underdiagnosed and undertreated. As a result of the clinical program, rates for compliance with treatment regimes have increased from less than 7% to greater than 80%.

The Bone Research Program was begun in 2001 by Professor Seibel following his recruitment from the University of Heidelberg in Germany, where he had been Director of the Bone Research Laboratory for the previous 10 years. An internationally recognised researcher and author on bone biology and metabolism, his long term interests in bone cancer, vitamin D, and osteoporosis and the effect of steroid hormones on bones, are reflected in the ANZAC's current bone research line-up.

In 2002, he was joined by Dr Colin Dunstan, a University alumnus who had spent a number of years working for biotech company Amgen in the US, where he co-discovered an important regulator of bone cell function, osteoprotegerin.

Dr Zhou, who now heads the Bone Biology group, joined the team in 2004 from the highly recognised bone research group at the St Vincent's Hospital in Melbourne.

All up, the lab now has 10 permanent members plus students and numerous visitors. In keeping with the ANZAC theme, the Bone Research Programs focus on diseases or biology of ageing. Research is supported through funding from within Australia and from overseas. With collaborators, the group has current and future funding of over \$6 million, including six NHMRC project grants.

LEAD PROGRAMS

Given the large number of people affected by common bone diseases - and with costs rising as populations in developed countries age — no surprise that bone research attracts a big research effort. Within the Faculty of Medicine, there are a number of highly respected specialist bone research groups or individuals, including Professor Philip Sambrook at Royal North Shore Hospital and Associate Professor David Little at The Children's Hospital at Westmead.

The Australian Institute of Health and Welfare estimates that in this country, 600,000 mostly older people have osteoporosis. That it is largely preventable through a balanced healthy diet, adequate calcium and vitamin D and regular exercise, underpins the growing public health efforts.

Dr Zhou at the ANZAC Research Institute has spent much of her time in recent years focusing on the precise details of the interaction of glucocorticoids within bone cells.

"Cortisone drug treatments have been of great benefit to countless patients suffering from rheumatoid arthritis, asthma, inflammatory bowel disease or who have undergone organ transplantation," Dr Zhou said. "But it is well known that steroids have a detrimental effect on bone, causing osteoporosis.".

In her lead program, an initial significant discovery was that mature osteoblasts (bone building cells), under control of endogenous (as opposed to the synthetic) glucocorticoids, actually control the differentiation of mesenchymal progenitor cells ("stem cells") into adipocytes (fat) or osteoblasts



Dr Yu Zheng, Professor Markus Seibel, Dr Hong Zhou in the lab

The signals used for this cross-talk between mature and immature cells are the so called Wnt proteins, which have been shown to play an important role in many biological systems. Subsequently, Dr Zhou and her colleagues found that endogenous glucocorticoids, again via the osteoblast, control the formation of the mouse skull bones. This was an important new finding that again demonstrates that the role and effect of endogenous glucocorticoids has not only been underestimated but is also quite different from the effects of exogenous glucocorticoids given at pharmacological levels. In the long term, these novel findings may open new avenues to control and perhaps stimulate bone formation in patients with osteoporosis, or to prevent the development of the disease in patients treated with glucocorticoids for other disorders.

In another project, the group has been looking at the impact of endogenous glucocorticiods on the susceptibility and severity of rheumatoid arthritis.

"We use cortisone to treat inflammation but in our new experiments using transgenic mice where glucocorticoid signaling has been disrupted in the osteoblast only, we have found that at a tissue level, glucocorticoids promote inflammation," said Professor Seibel. "That opens the door on a new approach to treatment of inflammatory diseases."

CANCER STUDIES

In the work on bone cancer, Dr Dunstan, Dr Zheng and the team at the Bone Research Program have been trying to understand what makes bone marrow a receptive site.

"Our interpretation is that the dissemination of cancer cells into the body tissues is probably a random process. The cells settle down where they find the most receptive environment. For breast and prostate cancer, one of the more ideal environments is certainly bone," said Professor Seibel.

"The next question is whether high bone turnover increases not only the rate of metastases, but also increases their growth in bone. As part of that, Colin and Yu took mice and made them calcium deficient. Calcium deficiency alone made the cancers grow bigger and faster in mice."

"That was published in Cancer Research in 2007, and then Colin suggested we look seriously at the impact of vitamin D. Calcium is regulated by vitamin D, which is a steroid hormone that drives cells away from proliferation towards differentiation. What Yu and Colin have found so far is that vitamin D deficiency clearly promotes cancer growth."

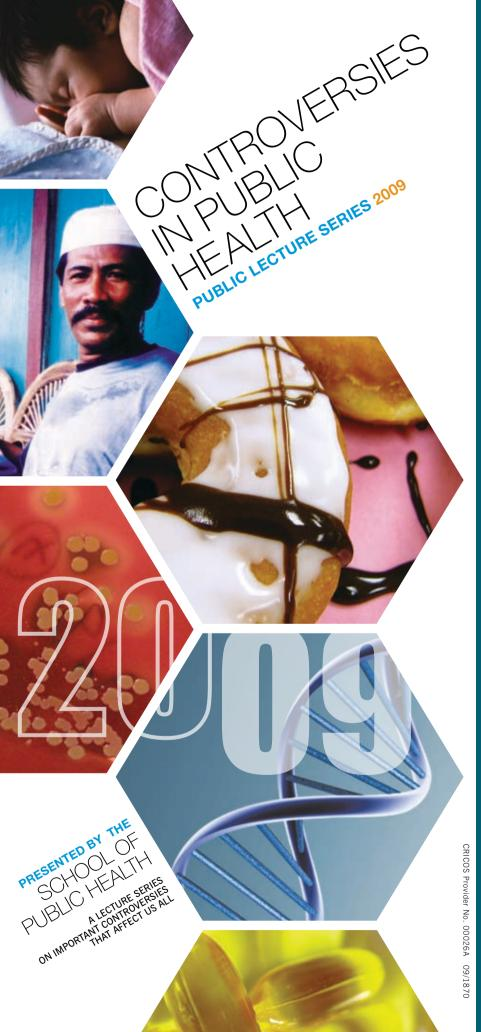
The processes are complex, though, and a lot more work is required to really understand what is happening, he said.

"The next step is to translate these findings into the clinical situation and see whether they hold true for our patients with breast and prostate cancer. That's going to be a huge task as neither calcium nor vitamin D are expensive or patented agents, so to find the money for a large clinical trial will be a challenge. But given our results so far, it's a task worthwhile" says Professor Seibel.

"The other theme we are increasingly interested in is the potential of bone, and specifically osteoblasts, to regulate energy metabolism. Just think of bone as a huge endocrine organ that fine-tunes glucose and fat metabolism. Perhaps a crazy idea but it's probably the future of bone research."

After eight years, he is delighted with the program they have been able to develop at ANZAC and excited at the prospects for the future.

"This is a wonderful team, what makes it so exciting is that we have really top level scientists who are open to new ideas. Turning what might sound like wild ideas into solid science that benefits our patients, what could be better?." radius



WEDNESDAY 1 JULY

Welcome back Nanny?

Civil liberties versus the public good.

The Hon. Tony Abbott MP, Federal Member for Warringah and Shadow Minister for Families, Housing, Community Services and Indigenous Affairs

Professor Mike Daube, Professor of Health Policy, Curtin University of Technology and President, Public Health Association of Australia

WEDNESDAY 5 AUGUST

The kindest cut of all: did we get it wrong on circumcision?

Dr Alex Wodak, Director of the Alcohol and Drug Service, St Vincent's Hospital

WEDNESDAY 9 SEPTEMBER

Is the genetic revolution overhyped?

Professor Wayne Hall, NHMRC Australia Fellow and Professor of Public Health Policy, School of Population Health, the University of Queensland

Professor Ron Trent, Professor of Medical Molecular Genetics, University of Sydney and Head, Department of Molecular & Clinical Genetics, Royal Prince Alfred Hospital

MONDAY 12 OCTOBER

Obesity: is the food industry more part of the problem than part of the solution?

Dr Derek Yach, Senior Vice-President Global Health Policy, PepsiCo

Dr Rosemary Stanton OAM, Nutritionist

THURSDAY 19 NOVEMBER

Whither primary health care in Australia?

Brought to you by the Faculty of Nursing and Midwifery and the School of Public Health

Professor Mary Chiarella, Faculty of Nursing and Midwifery, the University of Sydney

TIME AND LOCATION

All events take place at the Eastern Avenue Complex on the University of Sydney's Camperdown Campus. 5.30pm to 6pm (refreshments), 6pm to 7pm (lecture). Registration is essential.

To register and for more information visit: www.health.usyd.edu.au

Phone: 02 9036 7552

Email: controversies@health.usyd.edu.au



The University of Sydney

DEBATE, FEDBACK AND FUN



Ineke Wever
President
Sydney University Medical Society
iwev6767@med.usyd.edu.au

MEDSOC DEBATES PHARMA SPONSORSHIP

I'm writing this in the blissful 33 degree weather of Tennant Creek where I'm doing my rural GP rotation with Anyinginyi Congress Aboriginal Corporation. I'm busy honing my clinical skills and preparing for the daunting reality of being an intern next year. Final year students are currently consumed by the process of deciding which hospital to apply for and how to 'stack' the preference system so that they actually get it! At least we are a few years ahead of the tsunami, which will put in doubt jobs for international and eventually local students when they graduate.

News from MedSoc is that we've just had our first strategic retreat in Orange, NSW. The weekend was organised to allow time to discuss the different MedSoc positions and their aims for the year, a review of the Constitution and other possible future directions including pharmaceutical sponsorship. Pharmaceutical sponsorship is a controversial issue and tends to divide students into those that are strongly ethically opposed to it, those who are strongly appreciative of the financial gains and sandwiches, and the masses in between who are usually, at best, apathetic. MedSoc has a long history of debate and awareness-raising at the local and national level, traditionally being 'anti-pharma' when the issue is discussed at Australian Medical Students Association National Council. The preliminary plan is to have a three month submission process to an Ethical Guidelines on Pharmaceutical Sponsorship Sub Committee who will prepare a report followed by a cohort wide vote on the issue. Submissions are welcome from students past and present, so if you feel passionately about this please let me know.

STUDENTS ON CURRICULUM CHANGES

Our Medical Education Focus Group has just been started, with the Office of Medical Education's assistance, where videoconferencing between all the clinical schools has allowed MedSoc to collate student feedback and streamline this through student reps on Faculty committees. The Faculty is very receptive to student input on changes within the curriculum. With the change in written exams to entirely multiple choice questions, one of the current issues students are concerned about is the correlation between assessment items and course content, particularly

in Stage 3 where experience on the wards makes up the majority of learning with wide variation between students in their experiences. Learning objectives are currently being developed in each rotation so that students have a better understanding of what's required of them, and it is hoped that these are appropriately linked to assessment items.

ITS NOT ALL WORK...

Now to the fun stuff: recent events in our jam-packed calendar! Pip Mcllory organised an inspiring Electives Evening, held on May 12th at Footbridge Theatre, where final year students spoke about their recent electives in South Africa, Rwanda, Scotland, Papua New Guinea, Costa Rica and more. Claire O'Sullivan and Laura Eastman lead the Indigenous Health Forum on May 28th at Kerry Packer Auditorium, which brought together a panel of impressive speakers to discuss the way forward in closing the gap. The much anticipated Medical Ball at the Convention Centre on May 30th was a great success, brought together students for a night of frivolity, after months of planning by Michael Catanach and Joel Rabidran.

Three hundred students arrived with a big bang in first year and were warmly welcomed through the orientation BBQ, interest stalls and 0-Camp. Enthusiasm and passion has been overwhelming with twenty two keen beans being elected to positions on MedSoc Council. It is amazing heading a society with students that are so dedicated and inspirational.

If anything I've written above sparks your interest please get in contact, I'd love to hear from you.





At the Orange Strategic Retreat

POSTGRAD STUDENTS IN 2009 APPEAL

Donations & Bequests

If you would like more information on making a donation or a bequest to support medicine, please contact Amanda Durack in the Faculty of Medicine Development Office on [02] 9036 7185.

DEAN'S SCHOLARSHIP FUND

The Dean's Scholarship Fund was established in late 2007 to support and encourage medical, public health and postgraduate students in the Faculty. Initially, the aim of the Fund was to establish a range of financial assistance, Indigenous and elective term scholarships, and also to provide one-off funding for students to allow them to present their research, or participate, in international conferences.

This year, with many postgraduate research students also struggling to make ends meet over the three or more years it takes to complete a PhD, we are asking alumni and other supporters to donate funds which would allow the DSF to establish postgraduate research scholarships. (See below)

The results

Since its establishment, the DSF has received over \$260,000 in donations, including over 80 alumni who donated \$1,000 or more. Our sincere thanks to all who contributed.

The following scholarships have been created:

- 4 financial assistance scholarships at \$5,000 each will be awarded this month to students in demonstrated financial difficulty
- \$30,000 has been allocated to the Medical Alumni Association (MAA) to support their existing financial assistance scholarships
- \$30,000 has been allocated to the Medical Elective Exchange Program Committee for the establishment elective term scholarships.

Two named Indigenous health scholarships have also been created:

- the Orana Scholarship for an Indigenous medical student, providing \$15,000 a year for the four years of the course
- the William Inglis Scholarships, providing five scholarships for Indigenous students enrolled in the Graduate Diploma in Indigenous Health Promotion or Graduate Diploma in Indigenous Health (Substance Use) or Master of Indigenous Health (Substance Use)

In January this year, \$500,000 was paid into the DSF, part of a bequest to the Faculty from an alumna, Daphne Line (MBBS 1950). The money is capital preserved, with annual income from the endowment used to provide scholarship support.

CREATE A LASTING MEMORIAL: BABAK SHAHIDI AND MARTIN KIMMINGS

When 16 year old Babak Shahidi died suddenly on the rugby field in 1986, his family was devastated. His brother, Shahram Shahidi (MBBS 1994), decided to pursue a career in medicine and recently approached the Faculty to establish with his father, Bahram, the Babak Shahidi Scholarship in memory of his brother. Each year, the scholarship will provide \$5,000 to a medical student in financial difficulty. Established in February this year, the scholarship will be awarded for the first time this month.

Adrenocortical cancer research recently received a significant boost with the creation of the Martin William Kimmings Fund. Martin died last year from adrenocortical cancer and his family wished to establish the fund in his memory, at the same time supporting the work currently being undertaken to combat this disease. The family has also established the Martin William Kimmings Elective Term Scholarship to encourage high quality research by students on the Medical Program. Valued at \$5,000 p.a., the scholarship will be awarded to an MBBS student who wishes to spend his or her elective term at an internationally regarded research centre or institute overseas.



Babak Shahidi

ATTENTION RUNNERS, WALKERS AND CRAWLERS!

Why not join the Faculty City to Surf team and raise money for critical Indigenous health services? This year the team is taking giant strides for the Poche Centre for Indigenous Health.

For the armchair athletes out there, you can exercise your social conscience without breaking a sweat by sponsoring the team or coming to a fundraising event.

For more information, please contact Imogene Rothnie at irothnie@med.usyd.edu.au





Without the scholarship from the Faculty of Medicine, it would not have been possible for me to focus solely on my research. Julia Morahan

POSTGRADUATE STUDENTS IN 2009 APPEAL

"Without the scholarship from the Faculty of Medicine, it would not have been possible for me to focus solely on my research," said Julia Morahan.

In May, postgraduate researcher Julia Morahan left Australia to continue her work into the genetics of neuro-degeneration and multiple sclerosis at the Wellcome Trust Centre for Human Genetics at Oxford University. A bright future lies ahead. But she is the first to acknowledge that without financial assistance, she may not have made it this far.

"I had completed a Bachelor's degree in Medical Science at Sydney with the aim of pursuing a career in medical research. I wanted to do a PhD within the Faculty of Medicine and was fortunate to receive a government scholarship - the Australian Postgraduate Award (APA) - plus a 'Top Up' Scholarship from the Faculty of Medicine to support myself during my PhD. This removed the financial considerations of full-time study and allowed me to focus solely on my research," she said.

"My research focuses on sporadic Motor Neuron Disease (MND), a neurodegenerative disorder for which the cause is currently unknown. I investigated the possibility of a genetic predisposition to environmental toxins leading to this disease. We found that some environmental toxins, pesticides in particular, appear to play a role and in some patients, a genetic polymorphism in a detoxification enzyme increased risk."

While the increased donations by alumni and others to the DSF has meant more scholarships are available for medical and public health students, finding support for students who wish to undertake medical research remains a great challenge. Some government and Faculty scholarships are available, but demand far exceeds supply.

This year, the Faculty of Medicine has close to 800 students undertaking higher research degrees. Some of these students receive a scholarship stipend of \$20,000 per annum tax free, often through the government or the University, but many are undertaking research degrees without funding. There are also substantial numbers of research students who are unable to commence their research studies due to lack of financial support.

Establishing a number of new PhD scholarships within the Dean's Scholarship Fund, at the level of the Australian Postgraduate Award (a little over \$20,000 p.a.) would allow talented students, who would not otherwise be able, to pursue their research interests.

Students who receive funding for the first year of their research often find it easier to attract further support from external funding bodies.

"The scholarship I received encouraged me to develop as a medical scientist and continue my career in research. I have since received the Bill Gole MND Research Fellowship from the Australian MND Research Association," says Julia.

The Faculty is offering the opportunity for named scholarships for individuals or organisations who wish to establish a scholarship for three years or in perpetuity.







graduate options expo

- honours
- postgraduate coursework
- graduate entry
- research

Faculty of Medicine

president's report

In welcoming students who started in the Graduate Medical and Dental Programs this year, I asked for a show of hands from those who did not have a degree from the University of Sydney, imagining it might be about one third. My straw poll indicated that it was more than double that! Also, many of our academic staff and researchers from other places are unlikely to be familiar with the University and

and teaching hospitals.

As alumni and mentors, we should feel obliged to educate our students about their predecessors who inspired us and influenced our lives. Indeed, we also have an important role to play in informing the wider community in the University and beyond about what our graduates and medical educators achieved in their varied professional and personal roles after completing their degrees. This may often happen informally, or through published histories and biographies, or now on the internet.

Our medical alumni community seems likely to increase in size very soon. The University is proposing that 'alumni' should include not only graduates with degrees and diplomas but also current and former staff employed full time for at least three years, as well as students who have successfully completed one semester.

MEDICAL BIBLIOPHILES AND BOOKS
Many of us take great pride in our books,
whether medical or otherwise. We gain
immense satisfaction from collecting, looking
at, handling, and reading them. Some of our

Leslie Cowlishaw (1906), already a book collector and medical historian, met Sir William Osler, the famous physician and medical historian, while serving in London during the First World War. Osler dubbed him 'the bibliophile from the bush'. Cowlishaw's collection of classic medical and surgical books was the foundation of the Gordon Craig Library at the Royal Australasian College of Physicians in Melbourne, named after another Sydney alumnus who graduated in 1894.

Sir Edward Ford, Professor of Preventive Medicine and Director of the School of Public Health and Tropical Medicine (1947-1967), donated his extensive library on medical history to the Royal Australasian College of Physicians in Sydney.

Two major acquisitions by the State Library of New South Wales came from our medical alumni. The Benevolent Society Gordon Bradley Lowe collection of obstetrics and gynaecology consists of approximately 250 works on obstetrics and gynaecology, all published before 1900 with the earliest dating from the sixteenth century. Lowe graduated in 1915.

Ben Haneman (1944), a Sydney specialist physician, donated his Cervantes collection of 1,591 items to the Library in 1997. It contains works by that great Spanish writer and includes 1,100 different editions of *Don Quixote* and other items!

David Skeffington Johnson (1968) was an admired surgeon at Westmead Hospital. He too was a passionate bibliophile and 'inveterate collector and hoarder'. David died in December 2008. His wife, Kristin Kerr (also 1968), has now generously donated to the Faculty several boxes of Senior Year Books that had been collected by her husband. These Year Books complement a previous donation of more than 100 books from The Classics of Medicine Library.

We would much appreciate donations of other books or journal articles on individual alumni on our medical educators, on the role of our graduates in professional Colleges, and on our teaching and other hospitals. Such books would be a valuable resource for work on the Faculty's Online Museum, as were books from the Classics Library in preparing a new exhibition 'Plague: rats in the realm' in the Anderson Stuart Building.

Finally, have you checked the Online Museum www.medfac.usyd.edu.au to see the digitised Senior Year Books (1922-1975) and other alumni news?



President's Report
Alumni Archive
Case Notes
Reunion Dates
Reunion Reports
Crossword

Medicine's Living Museum



Sir John Longstaff's portrait of Sir Thomas Peter Anderson Stuart (1911), courtesy of University Art Gallery.

It's finally happened! The online museum and archive is alive. It has been a long haul but now that it is up, it is clear that it is really only the beginning. For the museum to thrive it needs your input.

by Lise Mellor

To see the online museum, go to: www.medfac.usyd.edu.au

THE IDEA FOR the museum came when researching and writing '150 years, 150 firsts' for the Faculty's 150th anniversary. That was a challenging publication to produce in a short time frame. It was frustrating that there was information about our alumni on other university sites, such as Melbourne University's 'bright sparcs' site, or in the ANU-hosted Australian Academy of Science biographies, but nothing on our own website. Despite this Faculty being the first medical school in the country, we were lagging behind on our participation on the internet, particularly in representing our history and the achievements of the Faculty and alumni. The then Dean, Professor Andrew Coats, was supportive of the idea of an online museum, and planning began.

The first challenge was to brainstorm with the Faculty IT team, to imagine what the museum could look like and how it could handle the enormous collection of data that would be entered. We wanted the site to be searchable and that users could choose to either follow a straight path of discovery or disparate connections. The university's standard content management system couldn't handle this capacity so we needed to incorporate a 'wiki' system (think wiki-pedia without multiple authors) and meld the two together. Another significant IT challenge was to enable users to read entire books online, like the digitised Senior Year Books. In truth, the more we progress, the

more challenges we face as the site gets bigger. But they are challenges and learning curves, not obstacles!

PHOTOGRAPHIC TREASURES

This Faculty has a treasure trove of photographs scattered around people's computers and in various archives

Photographs of the interior of the four-roomed cottage that Anderson Stuart first taught were discovered in the university archives and hadn't been publicised before.

They have been digitised, and now the first dissecting room and Professor Anderson Stuart's workshop are able to be shown as the historical artefacts that they are. Some of the detective work in gathering material has been great fun. In the photo of Anderson Stuart's workshop, you can see the statue of Asclepius. The statue is now housed in the interior entrance of the Anderson Stuart Building, and was among Anderson Stuart's possessions brought from Edinburgh.

Other photographic treasures are the selection of images taken by the first Dean, Professor John Smith between 1855 and 1870. These are incredibly important photographs in early Australian photographic history and form a small part of the collection of glass negatives and slides held in our University archives. The collection has been digitised and we are able to show you a selection on our Faculty site.

Right: Early radiology (circa 1940s) at Royal Prince Alfred Hospital, courtesy of RPAH. Below: Prosectors 1911

As well as photographs, the Faculty has a diverse collection of sketches and portraits. One of the challenges of the moment is tracking down originals of the Lionel Lindsay caricatures of Faculty staff commissioned by MedSoc in 1916. Judging from early reproductions of them in Senior Year Books, there were nearly fifty commissioned yet only 18 originals are accounted for. In collaboration with MedSoc, we are sifting through their archives in the hope that some of the missing originals may be found again.

Previously mentioned, the Senior Year Books have been digitised and are available online up until 1979. These are extraordinary historical documents in themselves and some of the early ones particularly are highly recommended. In particular, the 1922 Senior Year Book was prepared by the last cohort to be taught by Professor Anderson Stuart before his death in 1920, and there is a moving tribute to him by the students. Far from a representation of him as austere and distant, the students lament the loss of their 'beloved Andy'.

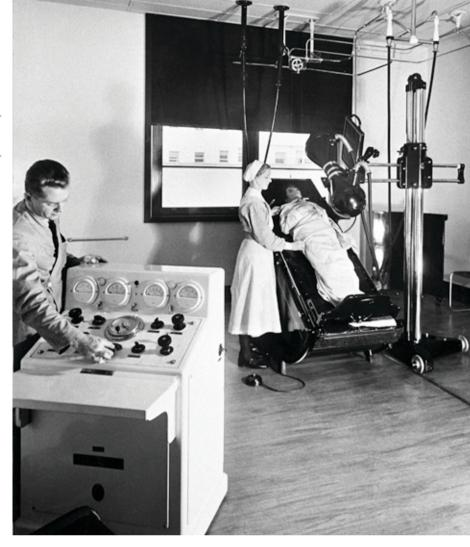
LIVING HISTORY


Moving between the physical and the virtual is an exciting conceptual challenge. Every physical exhibition or collection of portraits or photographs, we reproduced virtually for the museum. Likewise, the beautifully photographed artefacts in the online museum can all be seen physically by walking into one of our faculty museums. I hope that the online museum acts as a teaser, bringing people in to the university to look at things and places they have either long forgotten or have never seen before.

It's also a great opportunity to present virtual representations. Recently a symposium was staged to honour Professor Frank Cotton. Attendance was good, but with the assistance of Tim Harland, the event and talks were captured on video and can now be made available through the museum. With the reopening of the Wilson Museum after its wondrous refurbishment, the supporting exhibition in the Anderson Stuart Common Room can be viewed virtually as well.


The virtual tours are also fun. Now you can go virtually into our medical buildings on central campus. For some, this may produce nostalgia or give them the chance to see how things have changed. For others, it's an opportunity to look inside for the first time. Some of my favourite virtual tours are the Anderson Stuart Building dissecting room, the Nicholson Museum and the Royal Prince Alfred Hospital Heritage Centre and Archive.

One thing I have certainly discovered in this project is that history has many voices. With the benefit of sound as well as text and image, we can add oral histories and YOUR voices recollecting your memories or telling us of your time as a medical practitioner. Each issue of Radius will include new items in the museum, I welcome your input and comments and invite you to contact me directly by telephone on 02 9114 1164 or email lisem@med.usyd.edu.au. radius





case notes



1960s



Peter Conrad MBBS 1960

After graduating I did 2 years as RMO at RPAH, then deciding on a surgical career worked the next year as Anatomy demonstrator and obtained my primary FRACS. I then worked in London for the next 2 years as surgical registrar at St Helier and West Middlesex Hospitals and obtained the FRCS and FRCS (ED) in May 1964.I married my wife Cynthia in England in 1965 and we have 3 children and 7 grandchildren.

Returning to Australia in 1966 I worked at St Vincent's Hospital Sydney as professorial surgical registrar and passed the FRACS the same year. I had grandiose ideas of an academic surgical career but soon realized that my talents were more suited to clinical operative work than teaching and headed West, starting a surgical practice in Penrith and working as a surgeon at Nepean Hospital from 1967 till 2002 when I retired from the hospital and was made an Emeritus Surgeon.

My special interest was always venous disease and I worked out of Macquarie St, Sydney mainly treating varicose veins by surgery and injection. For a while I also worked at Sydney Hospital running a Veins Clinic but the load was too great and I had to resign this position.

My academic interests resurfaced and I was heavily involved with the Australian and New Zealand Society of Phlebology, as President for some years and culminating in being the President of the World Congress of Phlebology in Sydney in 1998. Since 2002 I have been doing Medicolegal Work which I enjoy and this is not arduous enough to interfere with my principle sports of golf and snow skiing.



Michael Dorsen MBBS 1969

Present Position: Senior Staff Neurosurgeon, Legacy Portland Hospitals, Portland, Oregon, USA.

Due to the Vietnam War I was drafted into the service during medical school. Following graduation I interned for a year at Ryde District Hospital and spent the next 4 years as a medical officer in the Royal Australian Air Force. During that time I became interested in aviation physiology and was sent to the USA to attend the USAF Flight Surgeons

Course in San Antonio,
Texas. After completing the
course I applied for several
US neurosurgical training
positions before returning
to Australia. I was accepted
into the programme at
Baylor College of Medicine,
Houston, Texas where I
spent the next 5 years after
completing my service
commitment in Australia.

For the following 20 years I was in private neurosurgical practice in Austin, Texas where my two sons were born. Nine years ago I moved to the Portland area where I continued in private practice until 4 years ago when I accepted a full-time staff position.

My wife Edith, a business consultant, is a native New Yorker who loves coming to Australia. We enjoy the outdoors and generally divide our time between family, friends, hiking and the beach during our annual visits.

1970s

Bruce Whyte MBBS 1972

Living in Atlanta, Georgia, USA. After residency in Hobart and several years as a family physician in Pontville, Tasmania, I moved to Canberra. I was a family physician for 10 years doing own obstetric deliveries. I moved to Commonwealth Department of Health in 1984 as CMO, then to the Federal AIDS Coordinating Unit in 1985. Established NHMRC Special Unit for Epidemiology and Clinical

Research in 1985 as Medical Administrator and Senior Research Officer. I moved to Atlanta in 1989 after receiving an NHMRC Public Health Traveling Fellowship to work at CDC in the HIV/ AIDS section of the Division of Infectious Disease as a Visiting Scientist from 1989 - 1992. Also worked as the CDC designee to the Georgia Department of Human Resources as the State Infectious Disease Epidemiologist until 1994. Appointed Assistant Clinical Professor of Medicine at Mercer University School of Medicine in Macon, Georgia in 1995.

Served on National and State committees for monitoring and reducing the spread of HIV disease, developing national treatment options for HIV related TB cases including MDR TB, was a Member of the Consensus panel, Office of Treatment Improvement, Alcohol, Drug Abuse and Mental Health Administration and on the Georgia TB Task Force and epidemiologist to the Georgia AIDS Task Force. Appointed CEO of Georgia Mountains Health Services in 1994, a community based health center providing care to the uninsured. Since 2003 has had my own business of introducing electronic medical records into ambulatory medical practices throughout the US. Still work as consultant to federal health department as a reviewer of grants and performance review of community health centers. Hobbies include sailing,

gardening, sailing, reading and did I mention it, sailing. For many years I was a US Tennis Association Nationally Certified Official in which capacity I refereed and umpired in Davis Cup, US Open (3 finals including Patrick Rafter's two) and multiple professional tennis tournaments throughout the US.



Michael Kleerekoper MBBS 1972

In 1974 I left Sydney to complete a two year Fellowship in Endocrinology at Washington University in St. Louis, Missouri, with every intention of returning to Sydney Hospital when my Fellowship was completed. My plans became unstuck when the citizenship rules were changed in 1975!

I was born in Leeds, England and my family migrated to Australia in 1947 when I was 3 years old. My passport was from the UK and up till the time I left for the USA I had full citizenship in Australia. When Gough Whitlam was Prime Minister the rules were changed such that I was no longer an Australian citizen and required a visa to return "home". No problem I thought, and applied to the Australian Consul in Chicago, Illinois



for a visa. I was given a visa valid for 6 months but stamped "employment prohibited"! You can imagine what a shock that was! I got a similar embargo every time I went back to visit family and friends. The closure of the old Sydney Hospital did not make my planned return any easier. Not till many years later was it possible for me to apply for Australian citizenship, by which time I was well settled here.

After more than 25 years in academia, in 2004 I was fortunate to receive a major grant from the NIH under the Small Business Innovative Research (SBIR) program and am now Chief Medical Officer of MicroMRI Inc., a start up medical device company (www.micromri.com). We have subsequently received another SBIR award as well as industry sponsored studies. The company does not have its own clinical facilities and I now find myself in the position of selecting academic partners to carry out the research - an interesting way to make new friends, and disappoint others. I maintain an active clinical practice at St. Joseph Mercy Hospital in Ann Arbor, a nonuniversity teaching hospital, and this too is a major departure from a university environment.

I am hoping to get back to Sydney next year for the 40th reunion of my 1970 graduating class and can't wait to have the date settled so I can make plans.

1980s



Lawrence Tan MBBS 1986

I have been working in Bolivia with a mission organisation, SIM, since 1995. I am involved in training family doctors in their rural and urban training programs around the city of Sucre but also do a fair bit of patient care through itinerant clinics whenever local churches invite me. I really enjoy practicing medicine in an Andean setting and learning from the Bolivian registrars. There are a lot of run-ofthe-mill illnesses including Chagas disease, and once in a while something a bit more unusual like Leishmaniasis. What is good about the experience? Getting to know a wide variety of people and helping in a huge diversity of working situations. What is bad? Not really bad once you get used to it, and in fact we miss the excitement and unpredictability of Latin culture whenever we're back in staid Sydney. INTERESTS/HOBBIES/

FAMILY/OTHER PASSIONS:

Three daughters and one

2000s



Allison Moore MBBS 2003

Has just returned to Sydney and work as an emergency registrar after six months with Medecins Sans Frontieres in Darfur, Sudan, mainly working with malnourished children and also in women's health. allimoore@gmail.com



William Maina Master of International Public Health 2007

Dr William Maina is currently the Head of Division of Non-Communicable Diseases, Ministry of Health, Kenya. He is responsible for implementing tobacco control initiatives for the Kenyan government, and he was leading his country's delegation to that round of negotiations.

Lopeti Paula Vivili Master of International Public Health 2007

Dr Paula Vivili is the Senior Medical Officer of the Tonga Ministry of Health and among other issues, he is responsible for implementing tobacco control initiatives. He recently participated in WHO-WPRO's meeting in Manila, where the purpose was to chart out WHO-WPRO's Regional Action Plan on tobacco control for the next 5 years (2009 - 2013).



Anna Dean Master of International Public Health 2008

After graduating from my MIPH (hons), I undertook an internship at the WHO Regional Office for the Western Pacific in Manila, Philippines. This internship, together with influenza research experience gleaned during my MIPH Honours dissertation, resulted in further work as a consultant for seasonal influenza epidemiology in the Asia-Pacific. I then commenced a one-year assignment in WHO's Vietnam office as an Australian Youth Ambassador for Development. As the only veterinarian within our office, I am responsible for the zoonotic diseases

program for Vietnam. (Zoonotic diseases are those diseases which can be transmitted from animals to humans).

An area in which I have particularly focused is rabies policy development, research, and advocacy. I collaborate with both human health and animal health sectors within the government, promoting the concept of intersectoral collaboration for zoonotic disease prevention and control. The epidemiology and biostatistics subjects of the MIPH have been very useful in my work.



Other Passions?

From next issue, Radius will be running regular stories on "other passions". If you have particular interests outside health and medicine, let us know

We will also continue with regular Case Notes, and hope alumni will still keep us up-to-date with news of their career, family and other developments.

radiuse ditor @med.usyd.edu.au

reunion reports

1954 REUNION

This, our 55th year celebration was held at the Royal Sydney Golf Club, a most pleasant venue and one which we hope to access for future reunions. Rodney Clark's good offices in arranging the venue were the subject of a vote of appreciation and a wish for his continuing good health

72 colleagues gathered to mingle, share memories, catch up with news and swap information about absent friends. The 72 included two from overseas and several from interstate.

Notable was the number who still enjoy active practice.

This year the organising commitee decided to invite a guest speaker. Professor Robinson, Dean of Faculty, University of Sydney, kindly accepted the invitation to speak briefly on his plans for the new medical curriculum. He described the research that underlies the choice of content. He spoke about providing opportunities for students to gain extra skills and experience. Likely opportunities already identified are in medical research, placements in **Aboriginal** community facilities medical and placements in SE Asian medical facilities. Experiences such as these can significantly broaden a student's knowledge and understanding of medicine and perhaps influence their choice of career paths. He also spoke of the faculty's need for experienced doctors as teachers and left an open invitation for us to consider taking on such a role.

A focus on the region was echoed in the address given by Professor Bill Cumming who has, over the years, successfully established orthopedic training centres initially one in regional NSW and later in several SE Asian countries.

Professor Howard Duncan, who has spent most of his professional life in the USA spoke about that experience and the current state of medical training.

It is appreciated by all that such an enjoyable event can only happen if people like Brian Shearman take responsibility for bringing it about and making it so successful. He has been taking this responsibility now for 30 years and our year is very grateful to him. We are similarly grateful to Ray Hollings, treasurer, who reads the apologies, provides statistics on all sorts of matters and manages to do so with a touch of humour.

Finally a vote of thanks to the Medical Alumni Association for their most welcome assistance. A gift of \$500.00 will be made to the Medical Alumni Scholarship fund.

June Raine

1959 REUNION

The University of Sydney Faculty of Medicine Class of 59 reunion was held on Saturday, April 28 in the Great Hall at the University. 133 participants enjoyed an excellent lunch, a welcoming address by the Chancellor Prof Marie Bashir, the Bruce Robinson, and a presentation by the convener of the meeting Prof Bill McCarthy. 33 colleagues were unable to attend because of illness and other factors. A one-minute silence was held to honour the memory of 39 members of the class who have died since graduation. The organising committee, Bill McCarthy, Stuart Rennick, Jim McLeod, Diarmid McKeown and Nick Packham, ensured maximum

attendance and a smooth progress of the occasion.

Marie Rashir indicated highlighted major contributions by so many of the class of 59 which included 15 recipients of the Order of Australia, 20 departmental heads and many contributions to the development of general practice, specialty organisations and medical research institutions. Bruce Robinson outlined the many changes in the undergraduate and graduate curriculum which have occurred over the last 50 years, thanking those members of the class of 59 who contributed in major ways to these McCarthy developments. highlighted the major roles played by many of the class in community organisations and encouraged continued involvement in important community issues such as climate change. He stressed the importance of applying wisdom and evidence to community issues where belief and unsupported opinion sometimes dominate discussion. He thanked the staff of the Medical Alumni Association, their excellent assistance in organising and managing the

Feedback from participants was very positive and it was clear that the occasion was greatly appreciated and enjoyed by those attending. It was suggested that the next reunion should take place in five years rather than 10 years, given the increasing age of the class of 59.

Bill McCarthy

1969 REUNION

The 1969 graduating year celebrated their persistence over 40 years with a black tie dinner in the Great Hall on Saturday 4th April. The weather was kind,

permitting drinks to be served in the quadrangle, prior to the dinner. 153 quests were seated, whom 90 were graduates. The event drew people from all over Australia, and there were also four from the USA and one from the UK. There were originally 220 graduates in 1969, but the intervening years have seen 13 deceased. During the dinner, there were speeches from the Dean, Prof Bruce Robinson, and from Assoc. Prof Michael Fearnside. Towards the side of the hall, a PowerPoint presentation continuously, providing updates on the careers and activities of a number of the graduates. The evening passed happily, and for most, too quickly. There was widespread demand for a return occasion in five years time. The following morning, about 40 diehards attended a scientific conference held in the Holme room. The mood was informal and the contributions were varied and interesting. Altogether a pleasant way to spend a sunny Sunday morning.

Paul Curtin

1974 REUNION

The graduating year of 1974 met for their 35 year reunion at the Holme Building, Sydney University on March 29 this year. It was the sort of beautifully warm and sunny Autumn afternoon that Sydney does very well. As we assembled for lunch we were served canapes on the verandah which enabled us to soak up the sun a little longer and greet each new arrival with a "you haven't changed one bit" or "I would have recognised you anywhere!" Most of us, in fact, had not seen each other for quite some years as our last formal reunion had been

our 20th. Somehow, our 30th had slipped by unnoticed. Realising our oversight, Jim Wilkinson was determined that we should meet and had already organised a venue and date as well as tracing many of our alumni when, unfortunately, due to ill health he was not able to complete the task. Richard Walsh, Greg Don and Maureen Palmer took up the baton with the help from the Medical Alumni Association. Many of the 135 alumni and partners who gathered had come from interstate and some from overseas such as Sabina Wallach and Derek Raghaven from the States. The informal lunch began with a welcome address by Greg Don. Our after- lunch speaker was Danny Stiel, past Sydney Olympics organiser, who took us for a stroll down memory lane with a quiz on 70's and 80's trivia. It was fun to remember "the way we were" but also sobering to remember those who were no longer with us. Just to remind us of how we looked as idealistic young interns, our year book photos were displayed on a screen to one side of the magnificent mural that decorates the dining room. Some of us, it was agreed, had actually improved with age! Many people commented regardless of our various career paths, our families and friends and extracurricular interests were now the real focus of our lives. Copies of our group photograph taken on the day as well as individual photos over lunch made a great souvenir and many of us exchanged addresses and phone numbers with promises to reconnect soon. We are all looking forward to our next reunion in 5 years

Maureen Palmer

1954 REUNION

- 1. Dr James Rankin and Dr Ray Hollings.
- 2. Dr Pat Dearman and Prof Gus Nossal.
- 3. Dr Peter Wilson and Dr Patricia Mackay.
- 4. Dr John McKessar, Dr Mark Killingback, Prof Bill Cumming, Dr Stan Koorey.
- 5. Prof Bruce Robinson and Dr Brian Shearman.











1959 REUNION

- Jim McLeod (left)
 Robyn McLeod (far right)
- 2. L-R: Warren and Robyn Ogborne, Mrs Hobbes, Diane and Michael Pain .
- 3. L-R: Sue O'Malley and Terry O'Malley .
- 4. L-R: Renate Turner and Anne Quinn.
- 5. Gathering in the Quad
- 6. L-R: Jane McCredie Harvey Wright Lyn Wilson
- 7. Annette and Farley Thew
- 8. Jill Madew and David Madew

















reunion reports continued

1969 REUNION

- 1. Enjoying the company
- 2. Colin Johnston (centre) and Janet Mould (right).
- 3. Jan Steiner and Susan Pond.
- 4. David Roxburgh and Anne Roxburgh.
- 5. Peter and Helen Klineberg (right).
- 6. Terry Hanson and Gayle McInerney.
- 7. Altogether again.

Some people don't need any introduction!
Unfortunately, we're missing captions for many people in these photos. Apologies to those missed.

1974 REUNION

- L-R Group with (at end) Grant Walker and John Arnold.
- 2. Richard Walsh and at end Jan Curtin.
- 3. Julie and Shane

 Maloney.
- 4. John and Alexandra Carlyle.
- 5. Angela Selby, Warwick Selby Carolyn Rosenberg, Allan Rosenberg and Maureen Palmer.
- 6. Judie and Andrew Lancaster.
- 7. Faye Fowler and Greg Don.
- 8. Richard Redell and Bill Thompson.





























reunions 2009 - 2010

Does your graduating year have an important anniversary in 2009 and 2010? Let us help you contact your fellow graduates, issue invitations and promote your event. Please contact your alumni reunion manager, Diana Lovegrove, on (02) 9036 3375 or by email at d.lovegrove@usyd.edu.au.

2009

GRADUATING YEAR OF 1946

When: Friday, 25 September 2009

Where: Concord Golf Club, Majors Bay Road Concord NSW

Time: 11am for 12noon

Cost: \$75

Contact: Alan Young: alanyoun@bigpond.com

GRADUATING YEAR OF 1964

When: 23 - 25 October 2009 Where: The Great Hall Time: 6.30pm

Cost: \$130

Contact: d.lovegrove@usyd.edu.au

GRADUATING YEAR OF 1999

When: Saturday, 24 October 2009 Where: The Anderson Stuart Courtyard

Time: 5pm Cost: TBA

Contact: d.lovegrove@usyd.edu.au

2010

GRADUATING YEAR OF 1990 & 1991

When: Saturday, 20 February 2010

Where: The Great Hall, University of Sydney

Time: 6nm Cost: TBA

Contact: reunion1990@live.com

GRADUATING YEAR OF 1960

When: Saturday, 13 March 2010

Where: The Great Hall, University of Sydney

Time: 6pm

Cost: TBA

Contact: Ann Sefton & Steve Kovacs via:

d.lovegrove@usyd.edu.au

GRADUATING YEAR OF 1955


When: Saturday 10 April 2010 Where: The Royal Sydney Golf Club

Time: 11.30am

Cost: TBA

Contact: John Wight: rebjohj@netspace.net.au

radius prize crossword 6



ACROSS

- 1 Ma's hat had difficulty breathing (6)
- 3 Braise and cook for dog's virus (6)
- 7 Inflamed joints when air thirst satisfied (9)
- 9 Expires round a flutter due to glucose surfeit (8)
- 10 Quarrel without the right causes a fever (4)
- 12 Beheaded vowel with note upsets the gut (5)
- 13 Badge of office or bond (5)
- 17 Notice without extremes is an earful (4)
- 18 In mirage produces a headache (8)
- 20 Would a grand let make you cry? (4,5)
- 21 Read about teeth in the hidden tale (6)
- 22 Symbolize the character (6)

DOWN

- 1 Difficulty and age highlight the things to do (6)
- 2 The trapped reed moth cared for its offspring (8)
- 4 Facts lacking loud noise are deeds (4)
- 5 We have 5 of these! (6)
- **6** To produce young be red and revolutionary (5)
- 7 'To the body dissecter' is the main toast (9)
- 8 It dignifies the indicated amendment (9)
- 11 Does a chemist shop here? (8)
- 14 Portly after time in the circle (6)
- 15 This small insect has a midget parent (5)
- 16 Elaine Page song on recollections (6)
- 19 Facts are found 500 at a time (4)

RADIUS AUTUMN SOLUTION



The first correct alumni entry received will win a Faculty history book. The winner's name and the solution will be published in our next issue. SPECIAL STUDENT PRIZES: The first three correct student entries will receive a \$15 voucher for Ralph's Café.

Entries to: RADIUS Prize Crossword, Sydney Medical School, Room 204, Edward Ford Building A27, THE UNIVERSITY OF SYDNEY NSW 2006.

Congratulations to our latest winners: Dr Andrew Cree (MBBS 1990), Dr John Spivey (MBBS 1961) and Dr J D Williams (MBBS 1974).

SYDNEY MEDICAL SCHOOL EDWARD FORD BUILDING A27 THE UNIVERSITY OF SYDNEY NSW 2006

www.medfac.usyd.edu.au

Dean Professor Bruce Robinson
Deputy Dean Professor David Cook,
Professor Ben Freedman

ASSOCIATE DEANS AND HEADS OF SCHOOLS

Professor Glen Salkeld - School of Public Health
Professor Michael Field - Northern Clinical School
Professor Craig Mellis - Central Clinical School

Professor Chris Murphy - School of Medical Sciences
Professor Kathryn North - Children's Hospital at Westmead

Clinical School

Professor Michael Peek - Nepean Clinical School
Professor David Harris - Western Clinical School
Associate Professor Tony Brown - School of Rural Health
Professor Robert Lusby - Concord Clinical School

MEDICAL PROGRAM ASSOCIATE DEANS

Associate Professor Tessa Ho - Learning & Teaching Professor John Mitrofanis - Stage 1 Coordinator Professor Michael Frommer - Stage 2 Coordinator Associate Professor Chris Dennis - Stage 3 Coordinator

ASSOCIATE DEANS

Professor David Burke - Associate Dean (Research)
Professor David Handelsman - Associate Dean
(Research Strategy)

(Research Strategy)

Associate Professor Graham Mann - Associate Dean (Research Strategy)

Associate Professor Chris Roberts - Associate Dean

(Educational Development)

Professor Carol Armour - Associate Dean (Career Development)

Associate Professor Simon Willcock - Associate Dean (Postgraduate Medical Education & Training)

Professor John Christodoulou - Associate Dean (Postgraduate Studies)

Associate Professor Brett Hambly - Associate Dean

(Postgraduate Student Recruitment)

Professor Robert Cumming - Associate Dean (Postgraduate Coursework)

Professor Stewart Dunn - Associate Dean (Admissions)

Professor Robyn Norton - Associate Dean (Global Health)

Dr Lyndal Trevena - Associate Dean (International)

Professor Chris Liddle - Associate Dean

(Information Technology)


Dr Narelle Shadbolt - AssociateDean (Student Support)

Professor Jim May - Associate Dean (Surgical Sciences)

FACULTY EXECUTIVE

Tom Rubin - Executive Officer Faculty of Medicine
Dominic Curtin - Finance Director Faculties of Health

Ria Deamer - Manager Faculty of Medicine
Kay Winton - Director Student Services



Love your art?

artwhatson.com.au

Let the art come to you!

Join our free email newsletter and discover exciting new artists and Australia's most interesting galleries.

WIN the artwork of your choice – up to \$1,000

Join now and go in the draw to win the artwork of your choice. Choose from thousands of works for sale on artwhatson.com.au

To join, simply go to www.artwhatson.com.au and click the newsletter link.

ArtWhatsOn.com.au is brought to you by 10 group

lesign | print | publish

Paul Ruiz, *Untitled Man* (detail), 2007, oil on linen, 15" x 12", courtesy of the artist.






Traditions of Italy Tastes of Australia

Tintilla Estate, pioneers of the Tuscan varietal Sangiovese in the Hunter Valley

Visit our picturesque cellar door to sample our estate-grown wines and delicious olive products. All hand-made on site in our 2008 James Halliday rated Five Star winery.



Robert Lusby, Owner & Winemaker

FREE DELIVERY ON THE BELOW CASES

plus 10% of purchase donated to Sydney University Faculty of Medicine Deans Scholarship Fund

Tintilla Angus Semillon 2008 \$264 (case of 12)
Tintilla Saphira Sangiovese 2006 \$312 (case of 12)
Tintilla Reserve Shiraz 2005 \$336 (case of 12)

Mixed 6 Pack (2 bottles of each of the above wines) **only \$140**Mixed Dozen (4 bottles of each of the above wines) **only \$280**

CALL (02) 6574 7093 TO PLACE YOUR ORDER

TINTILLA ESTATE · LUSBY'S LOT, 725 HERMITAGE ROAD POKOLBIN NSW 2320 AUSTRALIA CELLAR DOOR OPEN 7 DAYS 10.30AM - 6PM · PHONE: (02) 6574 7093 · EMAIL: INFO@TINTILLA.COM.AU